

www.wittmann-group.com





14

be smol

10/A04 + 16/D22

Perfect Parts

1) Take a WITTMANN BATTENFELD injection molding machine with UNILDG B8 control. 2) Combine thoroughly with WITTMANN peripheral equipment of your own choice (temperature controllers, robots, drying & conveying equipment, blenders, water flow controllers, granulators). 3) Start your production run. 4) Get hot staff.



Articles that appeared in WITTMANN innovations so far

Conveying / Drying / Entire Systems

- Central system at BOSCH 1/2007

- ٠
- ying / Drying / Entire Systems Central system at BOSCH 1/2007 Quality control of dryers 1/2007 Kromberg & Schubert's system 2/2007 Cost efficient material drying 2/2007 FEEDMAX for the clean room 3/2007 The new DRYMAX ED80 3/2007 Focus on material feeding 1/2008 Network control at Arge2000 2/2008 Changing parameters when conveying different materials 2/2008 Dyers with energy rating 3/2008 The Metchem central system 3/2008 Dryers with energy rating 3/2009 Perfect planning of central system 2/2009 Perfect planning of central systems avoids downtime 3/2009 The new FEEDMAX B 100 1/2010 Greiner is saving energy by using WITTMANN dryers 2/2010 The A.C.S. conveying system 2/2010 The A.C.S. conveying system 2/2010 The A.C.S. conveying system 2/2010 The NEW FEEDMAX B 100 1/2010 Greiner is saving energy by using WITTMANN dryers 2/2010 The A.C.S. conveying system 3/2010 FEEDMAX Primus conveyor 4/2010 The A.C.S. conveying system 2/2011 WD Kunststofftechnik and its central system 4/2011 PET processor uses a WITTMANN conveying system 3/2012 The PLASTICOM system 2/2012 The PLASTICOM system 2/2012 The Bespak material handling 2/2013 Vision Technical Molding. Prescription for efficiency 3/2013 WPC injection molding 1/2014 New Pollmann central system 2/2014 The SLM material management 4/2014 Sovenian producer relies on the WITTMANN Group 1/2015 Entire solution an Alliance Precision Plastics, USA 2/2015 Our Spanish customer Fushima 2/2015 Injection Molding at Tielke 2/2015 FRANK plastic central system 3/2015 Johnson central system (China) 1/2016 GOTMAR system (Bulgaria) 2/2016 **from the Subsidiaries** Australia 2/2008, 2/2013

- •

News from the Subsidiaries

- Australia 2/2008, 2/2013 Austria 2+3/2008, 1/2010, 3/2011, 4/2012, 3/2013, 2/2015, 3/2015, 2/2016,
- 3/2016

- 3/2016 Benelux 3/2008, 2/2009 Brazil 3/2007, 1/2009 Bulgaria 2/2009 Canada 1/2007, 1+2/2008, 3/2009 China 2/2010
- Colombia 2/2012 Czech Republic/Slovakia 4/2009,

- 5/2014 Denmark 1/2009, 1/2013 Finland 4/2008+1/2012 France 2/2007, 3/2008, 4/2015 Germany 1/2007, 3/2012, 4/2013, 3/2014 ٠

- 3/2014 ' Great Britain 2/2009, 2/2010 Greece 2/2014 Guatemala 1/2013 Hungary 1/2008, 4/2015 India 2/2008, 3/2010, 2/2012 Israel 1/2012 Italy 4/2008, 1/2010, 4/2011 Mexico 3/2007, 3/2009, 1+2/2011 Poland 2/2013, 3/2013, 4/2015, 3/2016 Russia 4/2012 Slovenia/Croatia 1/2010

- Russia 4/2012 Slovenia/Croatia 1/2010 South Africa 1/2016 South Africa 1/2016 South Korea 3/2007 South Korea 3/2010 Spain 3/2007 Sweden 2/2009 Switzerland 1/2008, 2/2012 Taiwan 4/2009, 4/2015 Turkey 3/2008, 2+4/2011 USA 2/2008, 3/2009, 1/2011, 4/2013, 4/2014, 2/2016 4/2014, 2/2016

WITTMANN innovations (Volume 10 - 4/2016)

Vietnam 4/2015

Flow Control / Temperature Control

- Advantages of pulsed cooling 1/2007 Comparing water to oil 2/2007 The new TEMPRO plus C series 3/2007 COOLMAX cooling units 2/2008 Temperature controller "guarding" injection molding machines 3/2008 TEMPRO with DUO cooling 4/2008 Variothermal tempering 1/2009 TEMPRO plus C180 2/2009 TEMPRO plus C180 2/2009 TEMPRO direct C120 (C250] 3/2009 WFC: Water Flow Control 4/2009 TEMPRO plus C180 1/2010 TEMPRO plus C180 1/2010 TEMPRO plus C180 1/2010 Online-thermography 1/2011 Tempering at Fuchs & Sohn 2/2011 TEMPRO plus D in the automotive sector 1/2012 Oscilloscope function 2/2012 Advantages of pulsed cooling 1/2007

Injection Molding

٠

Injection molding one stop shop 4/2008 MIM at Indo-US MIM 4/2008 Cost optimization: *EcoPower 1/2009* IT assisted services 1/2009 The water injection process 2/2009 The Krona Indústria equipment 2/2009 Micro-parts: Microsystem 50 3/2009 Multi-component process at wolfcraft 4/2009 Process data acquisition 4/2009

4/2009 Process data acquisition 4/2009 The new all-electric *EcoPower* 4/2009 The Thomas Dudley company 1/2010 IML with TM Xpress 1/2010 AIRMOULD® and AQUAMOULD® Mobile 1/2010 Design Welded Plastics 2/2010

AIRMOULD® and AQUAMOULD® Mobile 1/2010 Design Molded Plastics 2/2010 Stadelmann relies on Wille and WITT-MANN BATTENFELD 2/2010 The new MicroPower 3/2010 AQUAMOULD® and projectile injec-tion technology 3/2010 New benchmark: MacroPower 4/2010 The STELLA company 4/2011 The 75th machine for Krona 1/2011 Packaging specialist TM Xpress 2/2011 WAVIN (Czech Rep.) and WITT-MANN BATTENFELD 3/2011 SANIT molding a success 3/2011 WEPPLER's molding machines 4/2011 MacroPower producing cable ties 1/2012 The 43 ESMIN machines 3/2012 Remote connectivity 3/2012 Remote connectivity 3/2012

Remote connectivity 3/2012 Foamed high-quality parts 4/2012 LECHNER MacroPower 4/2012 MacroPower at GT LINE 1/2013 Praise for the standard machine! 1/2013 Vertical machines at Electricfil 2/2013 SECK's molding technology 2/2013

Vertical machines at Electricfl 2/2013 BECK's molding technology 2/2013 ESCHA using HM machines 3/2013 Hoffer Plastics' HM machines 3/2013 Guppy using the *EcoPower* 3/2013 The Backhaus success 4/2013 Incapsulation: clean and safe 4/2013 Multi-component parts 1/2014 Success through versatility 1/2014 The tried and tested at Philips 2/2014 Light-weight foamed parts 2/2014 The KRESZ & FIEDLER Systems 3/2014 SME molder Autenrieth 3/2014 Top micro parts from Küng AG 3/2014

Ine RRESZ & FIEDLER Systems 3/2014 SME molder Autenrieth 3/2014 Top micro parts from Küng AG 3/2014 Opening up efficiency reserves 4/2014 HiQ Shaping 4/2014 ServoPower saves energy 1/2015 Best quality at hünersdorff 1/2015 The Grip II Fixings success story 1/2015 Gerresheimer system in China 2/2015 MicroPower at Tessy (USA) 3/2015 Dieter Wiegelmann (D) 4/2015 OneSeal ApS in Denmark 4/2015 Denk Kunststofftechnik (D) 1/2016 ELASMO Systems (A) 1/2016 REUTTER Group (Germany) 2/2016 P.P.H. LIMAK in Poland 2/2016 MacroPower at Stüdli (CH) 3/2016 Ever Rich Fountain, Taiwan 3/2016

Ever Rich Fountain, Taiwan 3/2016

The new GRAVIMAX series 2/2007 Blender economics 3/2007 GRAVIMAX 14V blender 3/2009

The art of blending regrind 3/2011 Dosing on the highest level 1/2013 Precision for safe rail traffic 4/2013 How to get to better blending 4/2015

Inline recycling of sprues 1/2007 Giant granulator MCP 100 2/2007 The new MAS granulator 3/2007 Challenging recycling process 1/2008 The MC 70-80 at Centres 2/2008 Gibo Plast enforces recycling 2/2009 MC granulators with AF auger 4/2009 Grinding of ferrite 1/2010 Grinding critical material 3/2010

Grinding of territe 1/2010 Grinding critical material 3/2010 The TMP CONVERT solution 1/2011 Inline recycling with Minor 2 3/2011 Granulators under the press 2/2012 Large solutions for large parts 1/2013 Minor 2 at JECOBEL, Belgium 2/2016

Blending

Granulation

Automation

٠

- Oscilloscope function 2/2012 Compact temperature controller 4/2012

- Compact temperature controller 4/2012 Optimal tempering = quality 1/2013 The Starlinger special solution 2/2013 New WITTMANN equipment 4/2013 TEMPRO uses heat waste 1/2014 Clean solution at DELPHI 4/2014 Blum using a special solution 1/2015 The new FLOWCON plus 4/2015 TEMPRO Plus D at Fischer (D) 1/2016# WFC retrofit kit is available 2/2016 FLOWCON plus at COLOP (A) 3/2016

Production and quality control in medi-cal engineering 1/2007 The handling of large structural foam parts 2/2007 The new R8_robot control 3/2007

Ihe new R8 robot control 3/2007 High-end: The production of seat adjustment rods 1/2008 Drive engineering for robots 1/2008 Automating the production of trans-ponder pins 2/2008 Automated remote control keys 3/2008 Automation at Carclo, UK 4/2008 The flexible automation cell 1/2009 The gruthering of growth with WITT

The cultivation of growth with WITT-MANN robots 2/2009

MANN robots 2/2009 Bruder toy wheel production 4/2009 Pallet production at Utz, Poland 1/2010 *EcoMode* for efficient robots 2/2010 Automating rotation welding 3/2010 The new R8.2 robot control 4/2010 Linear robot in the clear property 1/2011

The new R8.2 robot control 4/2010 Linear robots in the clean room 1/2011 Super-fast part removal 2/2011 Automation of cups and lids 3/2011 Superior multi-component parts 4/2011 Automating insert molding 1/2012 The expert automation of lids 2/2012 LSR parts at Silcotech, Switzerland: Quality through automation 3/2012 Zero-reject production 4/2012 Smallest parts at JENOPTIK 2/2013 The Schramberg automation 3/2013 The Schramberg automation 3/2014 Automating In-Mold Decoration 2/2014 Automating STAR PLASTIK 4/2014 Jones Plastic and WITTMANN 1/2015 Robots at Greeland/Singapore 2/2015

Jones Plastic and WITTMANN 1/2015 Robots at Greeland/Singapore 2/2015 SEB tandem robots (F) 3/2015 The Sacel automation (I) 3/2015 Automation in Korea 4/2015 Suzuki India and WITTMANN 4/2015 IMI special solution (Bulgaria) 1/2016 Innoware in Indonesia 2/2016 2 robots at Sanwa, Singapore 2/2016 7,000th W818 at Kroma (D) 3/2016

IML stack mold systems 3/2007 The WITTMANN 2 + 2 stack mold 1/2008

ATM d.o.o. in Serbia grows with WITTMANN systems 3/2009 PLASTIPAK in Canada 4/2010 Tea Plast in Albania wants to become the Number One in IML 3/2012 EcoPower: fourfold IML 1/2013 WL as a multificated process 4/2012

IML as a multifaceted process 4/2013 IML at AMRAZ in Israel 4/2015

3D-IML at VERTEX in Poland 1/2016

Quarterly magazine of the WITTMANN Group. The magazine appears to meet the informational demands of staff and customers. Address: WITTMANN Kunststoffgeräte GmbH, Lichtblaustrasse 10, 1220 Vienna – Editorial office, layout, graphic production: Bernhard Grabner – tel.: +43-1 250 39-204, fax: +43-1 250 39-439 – e-mail: bernhard.grabner@wittmann-group.com Issue 1/2017 of "WITTMANN innovations" will appear at the beginning of the first quarter 2017. – www.wittmann-group.com

In-Mold Labeling

Editorial



Michael Wittmann

Dear Reader,

"be smart" is the headline of a road safety campaign against the use of cell phones when driving – and it also represents our slogan for the K 2016. We present "smart" machines that can be connected to cell phones using our *QuickLook* app (preferably not when driving!). This feature, for example, enables forward-looking maintenance. Our robot control integrates a virtual model of the actual robot, and this allows at any time a full review of the robot's current and future behavior.

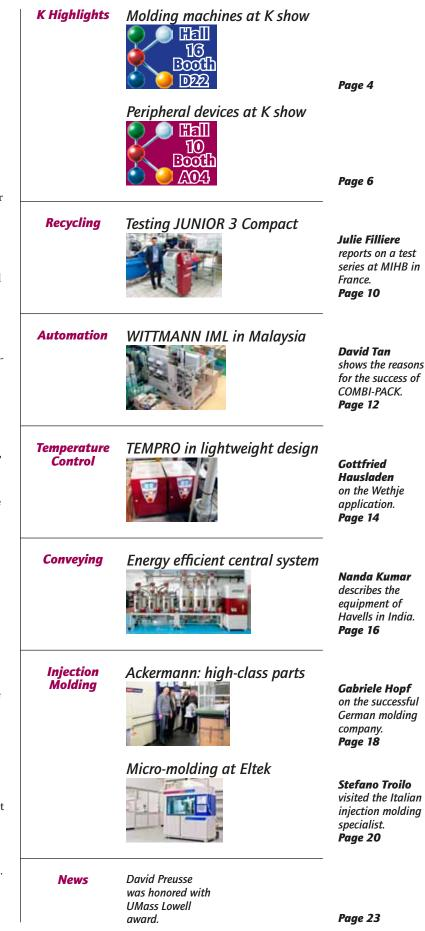
"be smart" also means to great importance to integration of in terms of Industry 4.0. In a word: we are showing "smart" solutions. "be smart" not only refers to intelligent controls, but also to the control functionality that gets more and user-friendly. In fac, truly intelligent machine behavior does not require more expert knowledge or more training. On the contrary, the work of the operator is made much easier. A "smart" control with integrated databases can make a lot of decisions independently. And what sounds rather complicated, really has only one agenda: better injection molded products through simpler, hands-on handling. Make sure to get a picture of it yourself! From October 19th to 26th the WITTMANN Group exhibits at the K show in Düsseldorf, presenting the best across our entire product range: with injection molding machinery in hall 16/D22, and with robots and peripheral equipment in hall 10/A04. We occupy an overall exhibition space of 1,270 m².

We are proud to present our new control systems: the UNILOG B8 for our molding machines and the R9 for our robots. New control generations are typically introduced only every 8 years – and we are happy to say: we met this target for the K 2016. Our new UNILOG B8 controls support the newly launched EUROMAP 77 communication standard. The intention of EUROMAP 77 is to create a standard interface for the data interchange between the machines of different manufacturers and Manufacturing Execution Systems (MES). At the VDMA booth - and in collaboration with several manufacturers - an implementation of EUROMAP 77 will be demonstrated. Naturally, the WITTMANN Group is in it - in the front rank. With each passing year the performance of today's plastics processors continues to rise and we strive to exceed expectations. All of our latest equipment designs have been created with regard to open communication - and also to meet new industrial standards as defined by Industry 4.0.

Aside from the control sector, we are showing many more innovations from every product group. Please make sure to visit us at our show booths and experience our "be smart" products. I am looking forward to seeing you personally at K 2016.

Yours cordially, Michael Wittmann

Content



Innovative drive at the WITTMANN BATTENFELD booth

At the K 2016 in Düsseldorf, WITTMANN BATTEN-FELD will present numerous novelties. Certainly, the highlight will be the new UNILOG B8 control system, which is available for all machines of the PowerSeries, but the innovations in terms of machine technology are also quite noteworthy. Integration according to the concept of Industry 4.0 is a recurring theme in the majority of exhibits on display.

New from WITTMANN BATTENFELD: UNILOG B8 machine control

The new UNILOG B8 control system from WITTMANN BATTENFELD will be shown on every single machine. This new control system generation distinguishes itself from its predecessor with several additional features and even greater operator comfort. Via an attractively designed, pivotable 21.5" full HD multi-touch screen, the process functions can be retrieved by gestures (zooming/wiping), while the operating functions are triggered by tactile keys located in the machine's central console. This makes it possible to address frequently used functions easily and directly.

The new UNILOG B8 control system – available for all machines from K 2016 onwards.

Visualization and machine operation both run under the new Windows® 10 IoT operating system, which offers an extensive choice of options for a modern user interface and enables easy integration into the world of Windows® applications. A display screen which can be partitioned allows simultaneous visualization of two different functions. This is a special advantage, making it possible to visualize and operate machines and peripheral appliances side by side via a single monitor screen. An assistant wizard and help systems support operators in machine setting and process optimization.

WITTMANN 4.0 as the realization of Industry 4.0

On all exhibits shown at the K, networking of the machine and peripheral equipment with *WITTMANN 4.0* will be implemented and demonstrated – being the WITT-MANN Group's answer to the widely discussed concept of *Industry 4.0*.

With the new B8 machine control system, the machines, as well as the robots and peripherals connected with them, can be linked with each other and operated via the uniform Windows[®] user interface.



This enables interaction between the individual appliances, and the entire production process becomes optimally coordinated as well as transparent. *WITTMANN 4.0* transforms the injection molding machine into a control terminal for robots, peripherals as well as superordinate systems.



This technology opens the route to the world of *Industry 4.0.* In regard to the exchange of data that may occur between the working cell and the outside world, the question of data security comes up. Data security is guaranteed when using the *WITTMANN 4.0* router. Only appliances which identify themselves unambiguously to the router are granted access to the production cell.

EcoPower Xpress 400/1100+ – IML application

With the new *EcoPower* Xpress, WITTMANN BATTEN-FELD introduces a high-speed, all-electric machine model primarily geared to the requirements of the packaging industry. The highly dynamic drive axes for injection as well as closing and opening of the machine are designed for fast movements and ultimate control accuracy. Moreover, extremely high energy efficiency is achieved by using servo drives. *EcoPower* Xpress stands for high output with optimized utilization of energy, thus making a vital contribution to sustainability in plastics processing.

At the K, the WITTMANN BATTENFELD *EcoPower* Xpress injection molding machine will be on display with a WITTMANN W837 IML system. Lids made of PP will be injection-molded within a cycle time of 4.7 seconds with an 8-cavity mold supplied by Greiner Packaging (Austria). The W837 side-entry robot inserts the IML foils, removes the finished lids, presents them to an integrated camera for quality inspection and then separates the good parts from rejects. The system comes with compact design and a facility for fast foil change.



MacroPower 1100/8800 - CELLMOULD® process

A *MacroPower* machine does the live demonstration of the advantages of CELLMOULD[®], the WITTMANN BATTEN-FELD structured foam process. This process enables the production of extremely light-weight parts with high rigidity and minimal warpage, and is of interest for the automotive industry, where both the weights and the outward appearance of components play a vital part. The production of an automotive part will be shown. The parts will be removed by a WITTMANN W843 pro robot, then subjected to quality inspection and deposited on a conveyor belt. As a special highlight, a CMS (Condition Monitoring System) will be demonstrated for the first time on this machine. Important machine status data are measured by sensors, processed by the machine's control system and passed on to the company by an MES system for optimal maintenance planning.

MicroPower 15/10H/10H - multi-component model

A further highlight at the WITTMANN BATTENFELD booth will be this *MicroPower*, the first 2-component model in the company's machine series specially designed for injection molding of micro and nano parts. On this machine, equipped with two parallel injection units and a rotary disk, a 2-component plug, inside a sound recorder head made of PC and electrically conductive PC, will be manufactured with a single-cavity mold supplied by Ortofon (Denmark). The machine is equipped with an integrated camera system and a WITTMANN W8VS4 SCARA robot for fully automatic quality inspection and parts removal.

SmartPower 180/525H/210L – multi-component technology

WITTMANN BATTENFELD will present for the first time at the K 2016 the multi-component COMBIMOULD process on a machine from the servo-hydraulic *SmartPower* series. These machines are currently available from 25 to 350 t as standard models and will be available with multicomponent technology as well from K 2016 onwards. This system manufactures the cap of a drinking vessel made of thermoplastic and liquid silicon. This is produced with an 8-cavity mold supplied by ACH Werkzeugbau (Austria), using transfer technology. Parts removal and depositing will be handled by a WITTMANN W832 pro robot.

CM 40/210 R1280 – vertical round table machine with automation

In addition to the machines from the PowerSeries, WITT-MANN BATTENFELD will also showcase a vertical rotary table machine with an automation system at this year's K. The CM 40/210 R1280 on display will be a machine from the new CM-R series with a rotary table and 400 kN clamping force. The machine will produce plug case made from PBT in a mold with two cavities. In the CM-R40, both the tie-bar-less clamping unit and the servo-controlled injection unit are arranged vertically. The vertical C-frame design with two symmetrical clamping cylinders provides maximum free space in the mold area and thus optimal accessibility.

SmartPower 350/3400 – towards Industry 4.0

Smart production is one of the buzzwords that arose from the periphery of the Industry 4.0 concept. Individualization and transparency of the manufacturing process are the aspects that this SmartPower 350 will demonstrate. A fully automatic and integrated servo-hydraulic machine will be on display, on which trade visitors will be able to witness the production of individualized plastic parts live. An attractive TPE shopping bag will be produced with a mold supplied by Haidlmair (Austria), which can be provided with a personalized imprint. At a terminal, all visitors can enter their names. To collect the bag with the personalized imprint, each visitor receives a printed voucher with a QR code, which can then be read in at the delivery station. After the QR code has been scanned in, the next bag produced will be separated and transferred to a station where it is laser-printed. After the fair, the production data of these "personalized bag" can still be retrieved by scanning the QR code for another fortnight. Handling of the bags will be effected by a WITTMANN W843 pro robot. •

CM R 40 vertical injection molding machine: easy access from all sides.




WITTMANN at the K show 2016: Making an issue out of integration

Robots and automation, recycling, mold temperature control, material drying and material conveying – at the WITTMANN K show booth, the latest innovations from all product divisions are presented. In 2016, integration solutions and data transfer are the most important topics.

The new WITTMANN 4.0 Router

The Industry 4.0 concept has highlighted a clear need to link more and more devices to an injection molding working cell. In order to help facilitate this trend WITTMANN has created the *WITTMANN 4.0* Router.






View of the router installed in the control cabinet of the injection molding machine.

Scetch of the

WITTMANN 4.0 Router.



The Router is the link between a company's network and the working cell. A working cell's injection molding machine and all the other devices – robots, flow controllers, temperature controllers and blenders –automatically 'sense' that they are connected to such a Router, and then configure themselves appropriately. No network adjustments are needed for all these devices. Only the Router itself needs definition within the larger network. And following the principle of *Plug & Play* or *Plug & Produce*, any device that is added to any working cell – a temperature controller, for example – will be automatically configured and identified with the injection molding machine.

SMU

Using the *WITTMANN 4.0* Plug-in, such an added device can be immediately controlled via the IMM machine control. Mold-dependent sets of parameters can also be exchanged.

In addition, the *WITTMANN 4.0* Router makes an important contribution to data security across the entire manufacturing system. Only devices that authenticate themselves as *WITTMANN 4.0* devices get access to the working cell – pre-empting possible contamination through malware.

Instead the new router makes the WiBa *QuickLook* App available. For this, the user of a smartphone need only takes a picture of the Router's IP on the IMM's terminal, typically displayed there in the shape of a QR code. An immediate overview of all the working cell devices is then available.

The new Router can then aggregate data from the working cell, and by means of the integrated OPC UA server, can provide the company network with the collected data in a safe way. Safe exchange of information with Condition Monitoring Systems (CMS), remote control or the Windows® based Web-Service 24/7 from WITTMANN BATTENFELD is also ensured in this way.

WITTMANN 4.0 technology thus opens the door to the new world of *Industry 4.0* and thereby makes a vital contribution to cyber security in production plants.

The new R9 robot control

In the past few years the WITTMANN Group has successfully concentrated on new developments relating to injection molding machine controls. Now, following the successful launch of the W8 pro robot series, the company is set to present the new R9 robot control at the K 2016 exhibition.

The R9 is a complete revision of the R8 control and from 2017 onwards, all WITTMANN robots will come with the new R9 *TeachBox*.

There are no fundamental differences with regard to the handling of the two controls, but certain features have been simplified or improved, namely; accessibility, customization, and axial movement. The entire hardware of the R9 has also undergone a complete relaunch. The most obvious difference is the altered shape of the TeachBox. Previously the plugged panorama screen had a resolution of 800×600 and a size of 8.4". The *TeachBox* R9 now comes with a resolution of $1,280 \times 800$ and a screen diagonal of 10.1". The new screen comes in portrait format and the look of the control now comes closer to that of the UNILOG machine control.

The expanded screen of the R9 robot control is better suitable for the display of complex procedures. The combination of hardened glass and capacitive touch-technology also provides a higher mechanical stability than the former model. Above that, the new R9 solution offers the possibility of gesture operation.

Beside the generously dimensioned touch-display, WITT-MANN the R9 robot control is equipped with membrane keys, enabling visual and tactile feedback: For example, the start button of the R9 *TeachBox* is illuminated in green. Other press buttons are organized in a similar way and they are distinguished also through their shapes; status buttons are rectangular, for example, while motion buttons



are round, representing one of the most important innovations in the new unit and making operational use much simpler.

The R9 has an On/Off-signal (an illuminated WITT-MANN logo in case of active power supply), a central enabling switch on the back side, and a USB-port. Because of the specially designed back frame component, the *TeachBox* is naturally angled towards the operator, a feature designed for convenience, especially when complex systems are to be programmed. This angle of inclination – for example, when the control lies on a table – is about 5°, resulting in better readability and a more comfortable input.

Users operating large automation cells can opt for a second *TeachBox*. For example, when the robot is mounted lengthwise and executing the part drop behind the clamping unit of the machine, then one of the two controls can be placed by the machine control, while the other can be placed in the drop zone. In this way, the irritating journey around the machine with the *TeachBox* is omitted. The production data can, of course, be called up from both devices.

"What really makes the R9 so exciting for us is its tactile feedback," says Martin Stammhammer, WITTMANN Group's International Sales Manager Robots and Automation Systems. "In contrast to touch-only programming, we have chosen a combination of touch- and key-functionality. So, by means of the so-called *Touch & Feel*, we offer an input procedure that again is more comfortable and can be done more intuitively. The R9 has better ergonomics, a larger display and reduced weight. The total weight of the *TeachBox* now is 10% less than before."

The new G-Max beside-the-press granulator series

The new G-Max beside-the-press granulator comes as a flexible, productive and energy-efficient device with belt drive and a completely new control concept. This granulator can be operated from outside a protective housing. With the G-Max 12 and G-Max 33 granulators, the WITT-MANN K 2016 presentation shows the smallest and the largest models of this series for the first time.



– Regrind bin capacity: 16 l



The G-Max 12 is the smallest model of the new series of beside-thepress granulators from WITTMANN, pictured here with drive visualization.

Picture left column: WITTMANN R9 robot control.

G-Max granulators are conventional beside-thepress granulators for the grinding of soft to middle hard engineering resins. These granulators are specifically designed for the inline-recycling of sprues.

G-Max granulators are especially compact, energy saving, and are equipped with a unique cutting chamber damper to significantly reduce noise.


The granulators are also equipped with IE3 drive motors that guarantee high energy efficiency. The

equipment has been designed with staggered rotors and generously dimensioned cutting chambers. Depending on the model, a material throughput of 50, 80, or 110 kg/hr can be reached.

WITTMANN presents an entirely new granulator concept with this series: A remote control replaces the conventional electrical control device. This new concept allows for standard functions that are not available with >>



G-Max 33, the strongest model of the new granulator series.





The G-Max granulator is shown here within the protective housing of a working cell.

TEMPRO plus D250 oil temperature controller for high-temperature applications. conventional design. For example, the control device has an hour counter with a digital display. An interface enables communication with the injection molding machine. As an option, a special shutdown function is available: When the IMM is "off", the granulator stops automatically, and this feature helps to save energy. There are two different positions of the control on the granulator to choose. This makes it much easier for the operator to supervise the grinding process.

In addition, the control's connecting cable to the granulator has a length of three meters, allowing the control of the granulator from the outside of a protective housing. In contrast to the respective competitive products, WITT-MANN offers all of these features as part of the granulators' standard equipment.

All WITTMANN products are equipped with components of the highest quality, and this includes the G-Max series. The material hoppers and the regrind bins are made of stainless steel.

The G-Max models have screens with conical shaped holes as a standard feature. This makes it easier for soft tacky regrind to pass through the screens. This also helps to minimize screen hole plugging. Cleaning is made very easy, as operators can open the cutting chambers with a complete top access.

TEMPRO plus D250 oil temperature controller

The TEMPRO plus D250 is a completely overworked further development of the TEMPRO plus 250. The new thermo-oil-controller has many new features – compared to the forerunner model, beginning with its very compact design. It is also equipped with the 5.7" color touch-display of the D series, thus guaranteeing optimal ease of use. The enhanced heating capacity of the unit now reaches 16 kW. Using oil as a heat transfer medium, it is possible to heat up molds to a temperature higher than 230 °C. This is an absolute requirement to run special applications in the high temperature range. The new TEMPRO plus D250 oil temperature controller is therefore best used when processing technical plastics.

The smaller more compact design has been realized through the use of smaller components. The newly developed heat exchanger, for example, is made from stainless steel. The heat exchanger houses the spiral cooling coil, in the middle of which is the heating rod – another new development. This heat exchanger replaces the six heating rods previously used. The freed up space is now used to accommodate a more generously proportioned oil tank.



The purge volume of 2.2 liters has now also been increased to 16 liters. Thus, the TEMPRO plus D250 is of interest to processors that want to run applications with larger molds and also have a need for a higher purge volume. An optimal mold purging system is also possible for large molds. One of this new temperature controller's most important advantages is its use of indirect heat transfer. This method leads to less stressing of the tempering oil, and helps to prolong the oil lifetime.

The heating rod itself has a capacity of 16 kW and is covered by a thick-walled aluminum pipe. This pipe is furnished with several flow direction holes through which the thermo-oil flows. Here, a magnetically coupled pump is used (pump capacity 1 kW, or 45 l/min respectively; pump pressure 7 bar).

Thus the heating rod transfers heat to the aluminum pipe which then heats up the thermo-oil flowing through the holes – and up to the set temperature point. A 100% sealing of the entire construction of this unit is absolutely indispensable. To ensure a perfect sealing, so-called Topchem seals have been used; especially designed for high temperature range applications.

In the course of this process, the newly designed spiral cooling coil guarantees the needed cooling capacity. The new cylindrical air separator collects the air that may oc-



cur in the filling line or the mold return line at the highest point. Then, the air passes off through the degassing line that leads through the tank. In this way a strict separation of circulating hot oil and the atmospheric environment is guaranteed. Furthermore, the oil's aging process, mainly caused by oxidation and coking, is delayed. The oil's life expectancy has been substantially increased.

The TEMPRO plus D250 can be fully integrated into the control of a WITTMANN BATTENFELD injection molding machine, using an optional *WITTMANN 4.0* interface. All of these measures have contributed and combined to create an oil temperature controller that meets the highest requirements. The new unit lines up alongside the WITT-MANN water temperature controllers that have been successful for many years now.

The net5 system connects dryers and conveyors

The WITTMANN Group has developed the *net5 system* in order to advance the field of material handling; connecting dryers and conveyors together. These installations can be set up very easily and information can be input from an ATON dryer in the same way that it is applied for the control of material loaders.

Multi molding machine operations are made possible with the *net5 system*: All options can be realized quickly and without extensive operator training. This technology clears away the need for manual feeding of any equipment. The conveying time and quantity of material can be set via a potentiometer at the material conveyors. The use of a remote control is not mandatory, but certainly eases operations and additional functions can also be activated.

When production capacity increases – and when the conveying system is enlarged – the same remote control can control any material loaders that are added to the system. Adding another material loader to the system is absolutely simple – only a keystroke is needed.

Material dryers of the ATON plus series use the WITT-MANN segmented wheel technology and are equipped with a touch-screen user interface. The technology of the ATON dryer stands for an especially energy saving method which is visible on the *Energy Label* on the exterior of the device.

Provided that the optimal quality of the dried air is reached, the dryer chooses between different process sequences, thus reducing the energy consumption to the necessary minimum. This special function is called *EcoMode*, and it can be activated simply on the touch-screen.

EcoMode and some more energy saving functions come with ATON dryers as a standard feature. In the event of a material loader being used for the feeding of an ATON plus – be this a single loader of the FEED-MAX S series or a new FEEDMAX G central loader – the settings for this device can be controlled using the dryer's terminal.

Every ancillary device is displayed on the dryer's touchscreen: material loaders, blowers, and of course the dryer itself. When a material loader is added, or when an

additional ATON plus is used (and linked with the first dryer), these additional devices can also be displayed with just a keystroke. All devices can also be displayed on the screen of the additional ATON dryer – including the first ATON plus. This high flexibility of the new *net5 system* allows for a system that can control from 1 to 24 material.




ATON plus material dryer and FEEDMAX plus material loader.



loaders. If needed, the dryers can be displayed, and also two vacuum circuits can be established. In doing so, one of the vacuum circuits can display the supply of the loaders to the dryers, and the other can display the loaders supplying the processing machines.

For an easy and well-arranged distribution of the material, a coupling station can be used. And to avoid the risk of blocked up material lines, a purging function emptying the lines can also be applied. ◆

TEACHBOX basic remote control, supporting the application of the net5 system.



New JUNIOR 3 Compact granulator shows an impressive performance

The French MIHB company, being a widely-known high-quality molder in the automotive field, executed industrial test series with the new WITTMANN JUNIOR 3 Compact screenless granulator. – The results are speaking in its favour. Julie Filliere



Grégory Maron, Sales Representative from WITT-MANN BATTEN-FELD France (left), Olivier Billot, MIHB Manufacturing Manager, and the new WITT-MANN JUNIOR 3 Compact besidethe-press screenless granulator.

> he French plastics processor MIHB was founded in 1968, and is based in Groissiat in the Oyonnax "Plastic Valley" in the west of France, not far from the Swiss border. The company is a successful family-run business, and is managed by Frédéric Jullien, representing the second generation.

MIHB's main business consists of designing and manufacturing more

than 800 different plastic parts and sets for the automotive and cosmetics industry, as well as for the domestic appliances sector.

MIHB operates 66 injection molding machines, each of them suitable for different molding technologies, and for processing one to four different materials. In addition, the company is also executing insert molding, magnetic molding, extrusion processes, and working with blow molding machines.

The Groissiat plant's floor space is 19.000 square meters, where MIHB employs a staff of 160, generating revenue of 23 million Euros a year.

One of MIHB's specialties is the manufacturing of keys for many different auto brands. In fact, MIHB

manufactures the keys that are used with 39 car models from the following well-known automotive companies: Renault, Peugeot, Citroën, Toyota, Scania, Land Rover, BMW, Mercedes and Honda. Therefore, MIHB is considered one of the major players in the automotive supply industry. "Transform to success" is the company's slogan, to which

JUNIOR 3 Compact

for the grinding of large sprues

- Regrind size: 4, 5, 7 or 10 mm

- Cutting chamber: 240 × 467 mm

- Motor output: 2.2 kW

- Number of cutters: 3

- Max. throughput: 30 kg/hr

Second shaft (option)

Frédéric Jullien, MIHB's CEO, refers to, when stating: "We are not only a simple manufacturer of plastic parts, we also realize innovative solutions in regard to design, control systems, process development, and the application of combined technologies."

MIHB makes use of WITTMANN granulators

The company's Manufacturing Manager, Olivier Billot, states that more than 15 WITTMANN granulators are in use on the production floor, primarily MINOR 2 and JUNIOR 2 Compact screenless granulators. "We immediately agreed, when the Research & Development Team of







WITTMANN BATTENFELD France contacted us, asking whether we would like to execute industrial test series with their new JUNIOR 3 Compact granulator. The point was to evaluate the performance of the new granulator before its market launch. We wanted to quantify the possible throughput of different materials, how many sprues and defective parts the granulator was able to process, and of course we wanted to rate the energy savings that could be achieved, and finally judge the quality of the regrind."

Olivier Billot found, very much to his surprise: "The granulator's drive motor never blocked, although we used PA with 50% glass fiber, and also POM containing 30% of glass fiber."

Top ranking for the JUNIOR 3 Compact from WITTMANN

Olivier Billot is very enthusiastic about the JUNIOR 3 Compact granulator. The unit is well adapted to using it for large sprues and defective parts. Billot adds: "The footprint is minimized. Compared to competitive products, the JUNIOR 3 Compact features a footprint of 30% less, thus allowing for a much easier beside-the-press installation. The space available in the hopper avoids any blocking caused by sprues or defective parts, enabling a regular feeding. We also appreciate that the opening and cleaning procedures are laid-out very easy, and that the instant visibility of the grinding process is provided by means of the special hopper viewing window."

To get a practical feedback, the Research & Development Department of WITTMANN BATTEN-FELD France stayed in close contact with MIHB during the test series that was executed with the JUNIOR 3 Compact. The outcome was absolutely convincing:

- The JUNIOR 3 Compact turned out to be the granulator that is best adapted to using it with injection molding machines of up to 300 tons of clamping force.
- The quality of the regrind matches all of MIHB's specifications with less dust, and uniform material that allows for optimizing the inlinerecycling process.

Customer specifications that include the use of regrind, are leading to less manufacturing costs, and as a result, are increasing the company's competitiveness. Moreover, using regrind has a positive environmental impact.

MIHB has adopted an environmentally-friendly approach. Olivier Billot concludes that this test series experience makes him sure of the relevance, the quality and the reliability of WITTMANN granulators. He also highlights the availability of WITT-MANN BATTENFELD's service technicians, and the quality of their work. • A selection of high-quality MIHB products, ...

... parts for motion transmission systems, ...

... day light, and fluid management parts for the automotive industry.

Julie Filliere

is the Assistant to the Management, and is in charge of the marketing activities at WIT-TMANN BATTEN-FELD France SAS in Moirans.

An innovative Malaysian packaging company chooses WITTMANN

The COMBI-PACK Sdn Bhd company, based in Seremban, about 50 km south of Kuala Lumpur, specializes in providing innovative high-quality food packaging products. In order to run a high-volume 24/7 production, COMBI-PACK relies on a high-performance central material conveying system and an IML automation system (In-Mold Labeling) from WITTMANN. **David Tan**

High-quality injection-molded IML packaging parts (left), and Combi-Cups with cardboard sleeves (right), manufactured at COMBI-PACK Sdn Bhd in Malaysia, using auxiliary equipment and an IML system from the WITT-MANN Group.

C.Y. Chow, Chief

Executive Officer

(second from the

right), and Clara Chang, General

Manager (second

from the left), of

COMBI-PACK Sdn

Business Develop-

Manager (right),

from WITTMANN

BATTENFELD (Malaysia) Sdn Bhd.

Bhd; David Tan,

ment Director (left), and Howard

Wong, Sales

PACK was founded in 2007 by Mr. C.Y. Chow, his wife Clara Chang, and their business partner Linda Leong. The company is leading the Malaysian market for the manufacturing of highquality oriented food packaging products for instant noodles, hot served foods, snacks, and yogurts. One of the

OMBI-

most innovative

products of COMBI-PACK is the socalled Combi-Cup that has won several prestigious innovations awards. This cup is made from a combination of thin-walled injection-molded ribbed plastic and a wrap-around cardboard sleeve. This cup is specially designed for using it with instant noodles that have to be heated up, and its cardboard sleeve is mainly applied to guarantee optimum heat insulation. In addition, COMBI-PACK offers In-Mold Labeling services for dairy and other food products.

More than 50% of COMBI-PACK's products are exported to Australia, Singapore, and Indonesia. In 2014, the

company moved to the actual Seremban production premises. Prior to this, they invested about MYR 20 million, and upgraded the 20-year-old factory to a modern state-of-theart manufacturing plant. COMBI-PACK is certified according to the requirements of Food Safety System Certification 22000 and Hazard Analysis and Critical Control Points (HACCP) standards.





WITTMANN automation systems ...

In 2008, WITTMANN BATTENFELD Malaysia supplied the first W727 IML robot system, automating the production of a 1-liter bucket that is molded in a 4-cavity mold. The IML automation system and a European injection molding machine model make up a completely integrated work









cell. The test run for the entire system – including the mold – was executed in Germany. Eventually, the complete system was shipped to Malaysia, installed, and commissioned, and from that time on it has run absolutely smoothly. Subsequently, COMBI-PACK ordered several additional WITTMANN robot systems: a W737 IML system, and W832 UHS, W832 HSS and W818 linear robots, to cope with the rapid growth of their food packaging business.

... and WITTMANN auxiliaries

In 2010, the WITTMANN BATTENFELD Malaysia team started the installation of an eMax-controlled central material conveying system for the material supply of 12 injection molding machines, providing a total material throughput of 450 kg/h. And prior to the start-up of the new Seremban factory in 2015, a second central conveying system was successfully installed, serving 18 injection molding machines with a total material throughput of 900 kg/h.

These central conveying systems include the easy-to-use WITTMANN eMax/24 network control, with which the whole installation can be overlooked. The peripheral equipment that is used with the system is made up of the following WITTMANN devices:

- Maintenance-free side-channel blower station.
- Two-stage filtration system.
- Stainless steel coupling station for four different PP-based material.
- High-functionality leak-proof FEEDMAX B series loaders with pneumatic discharge shut-off valves that guarantee dust-free operation at the machine.
- DOSIMAX volumetric blender for a uniform blend of batches are used with the majority of injection molding machines.

COMBI-PACK CEO C.Y. Chow says that he is very satisfied with his central material handling system from the WITTMANN Group. When asked why he had chosen this manufacturer as a supplier, he declared: "In view of a production run that goes around the clock, we needed very reliable and high-performance automation and material handling systems. We demand minimum downtime, and little human intervention. And also most important was the fact that WITTMANN BATTENFELD Malaysia is able to provide a local quick-response, after-sales service." • View of the COMBI-PACK production plant in Seremban/Negeri Sembilan: WITT-MANN DOSIMAX dosing unit (left), WITTMANN FEED-MAX central material loaders (right) and WITTMANN servo robots.

WITTMANN W737 IML robot system: in a 4-cavity mold, a 1-l bucket is produced.

Views of the piping installation of the central material conveying system at COMBI-PACK Sdn Bhd in Seremban, Malaysia.

David Tan

is the Business Development Director of WITTMANN BATTENFELD (Malaysia) Sdn Bhd in Selangor, Malaysia.

TEMPRO plus D180 on duty for carbon lightweight applications

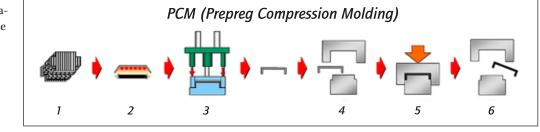
Last year, German carbon specialist Wethje invested in 3 TEMPRO plus D180 dual zone temperature controllers. The company wanted to temper a new working cell that uses the Prepreg Compression Molding (PCM) technique. The devices turned out to be the optimal choice for this application. **Gottfried Hausladen**



Two of the three WITTMANN TEMPRO plus D180 temperature controllers that were installed at Wethje.

Schematic description of the PCM process:

- 1 Laminate
- 2 Heat
- 3 Preform
- 4 Charge
- 5 Compression 6 – Demold
- he company Wethje Carbon Composites GmbH ranks among the leading lightweight construction specialists in the



world. It has two plants in Germany, in Hengersberg and in Vilshofen/Pleinting, where the most complex high-quality carbon elements are built. On the one hand, the business make structural elements like the so-called monocoques (passenger cells), on the other hand the company also makes car body shell parts (bodyworks) and other exterior parts.

Wethje also manufactures custom-made products and builds prototypes and preproduction series parts. For example, Wethje built the complete monocoque for the X-Bow sports car from KTM right from the start – and does it still today. Wethje supplies many premium OEM companies and Tier-1 industrial manufacturers, amongst them companies that work in the fields of aviation and space flight.

PCM technique (Prepreg Compression Molding)

Together with MITSUBISHI RAYON CO., LTD – the main stockholder of Wethje – the company has developed the so-called Prepreg Compression Molding technique (PCM). This approach allows a significant reduction of the cycle time when it comes to producing conventional carbon parts. PCM starts with the production of a preform. This carbon preform is brought to its final tolerances using a high-pressure press with a heated mold. After hardening the part is demolded. Applying this principle of pressing brings about the possibility to achieve "Class A" surfaces.

Consistency and short set-up times

In order to get to the best results with this technique, it is necessary to apply a perfectly handled tempering procedure. It becomes vital to use the most powerful and failsafe temperature controllers. The WITTMANN temperature controller TEMPRO plus D180 unit uses mold sensors





connected to it for the purpose of heating up the molds up to 160 °C. When this temperature is reached, the process of integration starts within the material, and the hardening times can then be realized. Here, the consistency of the temperature is the most important parameter. A maximum deviation of \pm 0.5 °C is the crucial criterion in order to en-

sure a stable production run. Previous losses of energy brought about the need for a temperature controller that could handle temperatures that exceeded 160 °C. As a consequence, WITTMANN temperature controllers from the TEMPRO plus D series were chosen: high temperature versions with a flow temperature of up to 180 °C.

In order to achieve the shortest possible working cell set-up times for molds of up to 3,000 kg, the heating capacity of the temperature controllers was chosen in a way that the time needed to heat up the mold met a target of 45 minutes. Three dual zone devices with enhanced heating capacity were used; each circuit with a capacity of 16 kW. In the end, this arrangement led to an installed heating

> capacity of 96 kW in the working cell. In order to support the application of energy into the mold, enhanced pumps with a pump capacity of 60 l/min were also installed.

Further optimization of the set-up time was finally attained by using the new purging function - using compressed air to blow out the mold. This approach empties the mold circuit much faster and much more efficiently compared to an extraction by suction that is executed by the pumps. WITT-MANN temperature controllers are equipped with a cross-platform digital interface. Via this interface, the devices are integrated under the control of the high-pressure press, meaning that temperature controller settings can be loaded automatically when the molds change over.

Contributing to quality control

Because of their high usability and detailed process documentation, TEMPRO plus D devices are contributing considerably to quality control. TEMPRO plus D controllers come equipped with generously dimensioned touch-screens in order to easily recall operating modes and important parameters. For example, if the mold symbol on the screen is displayed in green, this means that all parameters are within the set limits. The integrated oscilloscope function allows complete traceability of process parameters such as pressure, temperature and flow measurement – up to 24 hours later. This is offered for all 6 circuits of this application, each being equipped with flow measurement.

Michael Hobelsberger of the company says that "we have used these devices in practice for one year now. We can confirm the reliability, the simple usability, and the adherence of all matters to our very tight tolerances. With WITTMANN, we have found a competent partner that responded exactly to our needs." •

Michael Hobelsberger, Wethje Engineering Director (left) and Gottfried Hausladen, Sales Engineer of WITTMANN Robot Systeme in Germany.

Carbon demonstrator component: roof element for the X-Bow sports car.

Gottfried Hausladen

is Sales Engineer of WITTMANN Robot Systeme GmbH (Germany), and is in charge of the complete product portfolio from the WITTMANN Group..

Manufacturing at low energy costs using WITTMANN auxiliaries

The Plant Manager of the Baddi plant of Havells India Ltd, Jitendra Kumar Dhaka, talks about his company's reasons for turning to the WITT-MANN Group as a supplier - particularly when it came to the decision of installing a new central material drying and conveying system. Nanda Kumar



A vells India Limited is a leading Fast Moving Electrical Goods (FMEG) company and a major power distribution equipment manufacturer with a strong global presence. Havells enjoys an enviable market position across a wide spectrum of products, including industrial and domestic circuit protection devices, cables and wires, motors, fans, modular switches, home appliances, electric water heaters, power capacitors, CFL lamps, luminaries for domestic, commercial and industrial applications.

Today, Havells owns some of the most prestigious brands like Havells, Crabtree, Standard and Promptec. It has 11 plants across six locations in India and manufactures over 90% of its products in-house.

With afocus on zero-defect molding, the company successfully integrated not only a WITTMANN BATTENFELD all-electric injection molding machinery at their production plant in Baddi, Himachal Pradesh, but also a WITTMANN central material conveying system and other auxiliaries, as well as WITTMANN automation, to strengthen the company's manufacturing capabilities.

With regard to the impressive ongoing growth of the Indian market for electric devices, Jitendra Kumar Dhaka, Plant Manager of Havells' Baddi plant, states: "To realize with our technical products the very high demands that we have specified, it is definitely necessary to only apply stateof-the-art- machinery. Today, we have some of the most advanced plants in the industry. The WITTMANN Group was our ideal choice, because they are able to supply entire solutions, comprising equipment for material drying, grinding, conveying, and blending."



"We are very happy that we have turned to WITTMANN as the supplier of our auxiliary equipment." Jitendra Kumar Dhaka

tors with regard to low energy consumption. As a result, we found that the auxiliaries from the WITTMANN Group are clearly in compliance with our standards of the lowest possible energy consumption. Above that, these devices are equipped with many useful features. The DRYMAX dryers' intelligent *SmartFlow* function, for example, which has automatic air distribution to adjust to different materials and fluctuating material demands. WITTMANN dryers achieve the best drying results, even at a dew point as low as -60 °C. And, for one more example, the company's granulators provide for a perfectly uniform regrind, free of dust. We have narrowed down our auxiliaries outfit, now using only WITTMANN products. Here, we (or other customers) have

Why Havells turned to the WITTMANN Group

When asked why WITT-MANN has been chosen as a supplier and not one of the other companies present on the local market with similar products, Jitendra Kumar Dhaka declares:

"It is our philosophy to produce world-class products in state-of-the-art plants. With WITTMANN as a supplier we are able to achieve all of our goals. We have compared the WITTMANN devices with those of their competia single-source supplier for all of our requirements, including everything from temperature controllers, granulators, drying and conveying equipment, and material blenders. We are completely happy that we have turned to WITTMANN for our peripheral equipment." using our former water-based temperature controller devices. This has changed since we have turned to TEMPRO units from WITTMANN. Before that had happened, we had issues relating to heater failures, seal failures, and also problems with the units' cooling coils. Two years ago, we re-



placed the obsolete devices by TEMPRO controllers, and we haven't had any problems ever since.

Concerning the parts granulation process, we were able to essentially improve it through the use of WITTMANN equipment. To make it clear, dusty regrind was the number one disruptive factor for the smoothness of our production process and for the quality of our products. Thanks to the cutting technology of the WITTMANN MINOR 2 screenless granulator, we now have very little dust formation. Another striking advantage that this granulator model offers is that its cutting tools can be reversed when one of their edges got blunt.

Views of the WITT-MANN central material drying and conveying system (DRYMAX battery dryer, SILMAX drying hoppers, FEED-MAX material loaders, etc.) at the Indian plant of Havells in Baddi, Himachal Pradesh,



In fact, at the Baddi plant, Havells has almost every type of product from the WITTMANN Group, including:

- W808E robot.
- MINOR 2 granulator for inline recycling.
- DRYMAX E180 battery dryer with several SILMAX drying hoppers.
- Coupling station (8 × 4, uncoded).
- WITTMANN material conveying system with FEEDMAX material loaders.
- GRAVIMAX material blenders.
- WITTMANN water flow regulators.
- WITTMANN temperature controllers.

Jitendra Kumar Dhaka continues: "In the past, it was rather difficult for us to achieve temperatures above 90 $^{\circ}\mathrm{C}$

Finally, in terms of the WITTMANN drying and conveying equipment, we absolutely need superior and efficient material drying to comply with product manufacturing standards in a global context, and this equipment hasn't caused any trouble so far.

Our technical team evaluated all of the central WITT-MANN unique selling points – for example, the *SmartReg* energy saving function, as well as the superior dew point controlled operating mode that is able to function smoothly even at a dew point rate of -60 °C. Not only from a technical point of view, but even personally, I like the visions that WITTMANN has realized in the field of material drying, setting the benchmark for the entire industry in terms of energy efficiency, which is clearly communicated through their dryer energy labels. All this is supported be the advanced eMax conveying system control.

We truly rely not only on the great machinery and auxiliaries the WITTMANN Group provides, but also on the unmatched local support that we get from them. Unlike running up a single device, installing an entire drying and conveying system is a matter of high complexity. Such an effort needs a lot of instantly made decisions, that is to say, relevant customized variation orders have to be executed to precisely adapt to the shop floor layout conditions. The WITTMANN BATTENFELD team realized a really wellorganized layout that also fits to the general aesthetic look of the shop floor.

Altogether, estimating the strength of the WITTMANN Group's products and the quality of their service, I have to say that we will call upon the WITTMANN Group also for our future demands." •


Nanda Kumar

is the General Manager of WITT-MANN BATTEN-FELD India pvt Ltd. in Chennai.

Ackermann – successful with innovative, energy-efficient technology

Ackermann, based in Kierspe, North Rhine-Westphalia, Germany, has supplied the mechanical engineering industry with high-quality plastic products for more than 60 years. From the very beginning, these products have been manufactured on BATTENFELD injection molding machines. In March this year, an EcoPower 300 with an Insider solution was added to the company's range of machinery. **Gabriele Hopf**





Picture right: Matthias Ackermann, Quality Manager, Christoph Ackermann, Managing Director/CEO, Frank Höher, WITT-MANN BATTEN-FELD Salesman, Peter Kroczek, Ackermann Production Manager in front of the new EcoPower 300 (from the left).



he company Hugo Ackermann GmbH & Co. KG in Kierspe is a successful, medium-sized, family-owned company in its 3rd generation, originally founded by Hugo Ackermann as a tool-making shop in 1938. For the first thermoplastics processing machine made by BATTEN-FELD in 1949, Ackermann was the company that supplied the mold. In 1954, the company acquired its first injection molding machine for thermoplastics processing, and it was supplied by BATTENFELD. Over the following years,



Ackermann continued to extend and modernize its range of machinery. Today, Ackermann has 15 injection molding machines installed, 14 of which have come from WITT-MANN BATTENFELD, with clamping forces ranging from 350 to 5,000 kN.

With 23 employees, Ackermann manufactures, in two shifts, mainly products in small and medium-sized batches for general mechanical engineering, the pump industry, and electrical engineering. The company has made a name for itself in the industry for many reason, one example being the development of a lost core technology to realize complex internal cavities. For this purpose, Ackermann casts melting cores, consisting of an alloy with a low melting point, and surrounds them with plastic by insert molding. Due to the special attributes of the plastic material used, the metal cores are subsequently melted by induction instead of heat – in contrast to the lost core technology used in the automotive industry.

To make high-quality parts with internal cavities, such as handles or telephone receivers, the company has been using the AIRMOULD[®] internal gas pressure process from WITTMANN BATTENFELD for many years. Multi-component technology from WITTMANN BATTENFELD is also applied by Ackermann. The company's products are highly technical plastic parts made to customers' specifications, including housing components, small parts for pumps and fixtures, and fluid technology parts, primarily made of polycarbonate, polyamide, POM and PBT. Fiberglass- and carbon fiber-reinforced materials are also used.

Praise for the EcoPower

In 2009, when WITTMANN BATTENFELD brought its first machine from the new *PowerSeries* to market, the all-electric *EcoPower*, Ackermann was the first customer to buy it. The high precision of these machines and their extremely low energy consumption impressed Christoph



Ackermann, the company's Managing Director and CEO, as well as his brother Matthias Ackermann, who is responsible for product quality. Christoph Ackermann comments: "From the *EcoPower*, we get products with excellent surface quality, and we have hardly any startup scrap. Compared to our older machines, the *EcoPower* consumes just one half of the energy." Positive experience

with the first *EcoPower* machines prompted Ackermann to install an additional machine of this type in 2014, this time with 1,800 kN clamping force. And in March 2016, an *EcoPower* 300/2100 with Insider solution was commissioned at Ackermann.

In the WITTMANN BATTENFELD Insider solution, the robot, transport conveyor belt and other peripherals for upstream and downstream processing are integrated with the injection molding machine. According to Christoph Ackermann, the *EcoPower* Insider is easy to operate, requires little space and even looks good.Peter Kroczek, Ackermann's Production Manager, is also more than satisfied with the new *EcoPower* and praises its excellent performance, its low energy consumption and the low noise level of all *EcoPower* models.

Apart from the machines and process technology supplied by WITTMANN BATTENFELD, Ackermann also appreciates the WITTMANN robots and peripherals. So WITTMANN robots have not only been purchased for the newly installed injection molding machines, but also to upgrade older equipment.

Decision for turnkey packages

For Christoph Ackermann, the package as a whole is vital in making investment decisions: "We want a modern, energy-efficient machine with user-friendly robot technology from a single source." But service and closeness to the supplier are also decisive purchasing criteria for Christoph Ackermann. The many decades of business relations between Ackermann and WITTMANN BATTENFELD are convincing evidence that Ackermann has found in WITT-MANN BATTENFELD a partner which meets the company's requirements in every respect. • Impeller wheel, manufactured with lost core technology. – From the left: metal core, insert-molded plastic, finished impeller wheel.

Handle with internal cavity – produced with the AIRMOULD® internal gas pressure process from WITTMANN BATTENFELD.

Housing components made of transparent plastic.

Small parts for general mechanical engineering.

Gabriele Hopf

is the Marketing Manager of WITT-MANN BATTEN-FELD in Kottingbrunn, Lower Austria.







Eltek, Italy: the winning strategy in micro molding

The well-known Italian Eltek Group has installed two clean rooms and invested in a micro molding press from WITTMANN BATTENFELD. Mission: business expansion and diversification. This is the strategy that has made investment sustainable. – A report, including a conversation with Eltek representatives. **Stefano Troilo**



Micro-molded teflon seals that are to be mounted on a thermal actuator used with household appliances.

> he Eltek Group's general headquarters are located in Casale Monferrato. Other manufacturing sites of theirs are located in Hone (Aosta Valley, Italy), in Poland, Switzerland, Brazil, and China; and there are sales offices in Germany and the United States. The facilities cover an area of 38,000 square meters, and the group employs a staff of more than 1,000. From an organizational point of view, the company's activities are organized as three business units: automotive, household appliances, and medical. In the latter sector,



"Alternative solutions can only be found when the focus is put on technology." Giuseppe Avonto

know-how is applied to the development and production of precision parts in plastic, sensors and micro sensors, as well as medical devices with CE marking. The company also operates as a contract manufacturer in compliance with EN ISO 13485 standards.

The company's expertise covers numerous sectors, including mold design and manufacturing, electronics, and the engineering of automatic and semi-automatic production lines with capacities ranging from small series to millions of pieces a year. 2013 revenues were 107 million



"Because of the results we had got using the test mold, we decided to purchase a MicroPower." Fabio Nebbia

states: "This investment has required a careful benchmarking, and has become a reality thanks to a sophisticated approach, turning to our extensive knowledge that we have acquired on our primary target markets over the years."

euros, 3.7 million of which

development that year.

were invested in research and

In recent years, the Eltek

Group has expanded into the

medical and nanotechnology

sectors. The clean rooms at the

Casale Monferrato and Hone -

as well as the recent acquisition

of an electric micro molding

machine – demonstrate the

company's interest in further

investments following this di-

rection. As the Eltek Group's

velopment and Supply Chain

Director of the Business & De-

Departments, Giuseppe Avonto

Italian production facilities in

How did you make the decision to focus on micro injection molding?

In the past few years, there has been demand from a number of companies in the medical sector for micro parts that made it necessary for us to use this technology. But the

20

investment we needed was not justified by the contract volumes we could get. Generally, the volumes did not exceed a few dozen thousand pieces. Then, given our interest in supplying high-tech segments to remain competitive (but preserving our philosophy of all-Italian made products), we understood the medical field was a strategic area. Accurate analysis of our production processes has enabled us to identify areas with the potential of applying micro molding in the context of traditional processes. We thought that this could push on the amortization of new resources. Using micro molding for producing a part that had to be mounted inside another part for the household appliances industry, was the turning point. The key was a gasket we previously purchased from a supplier, but within a year we were able to produce this gasket in-house. Thus ture made up of various plastic parts which is expected to replace the current metal product. This will protect patients better from the risk of infection, still one of the leading causes of death in hospitals. Then, for another client, we are developing a plastic component to be integrated into the electronic microcircuits of radiology machines.

To what extent does the medical sector account for your group revenues?

About two percent. And this seems to be a marginal figure, when compared to the overall amount, but it is significant when considering the fact that we have entered this segment only four years ago. Our goal is to hit ten percent, working on our portfolio of currently 30 projects, partly under the Eltek brand.



What are the most significant projects you are working on?

In addition to some plastic parts designed to client specifications, a number of Eltek plastic devices are used, for example, in the dentistry sector (e.g. mouth gags). The most significant medical device will pretty soon be ready for its market launch (when the CE marking procedure will be concluded). This is a complete machine with various sets of disposables that is targeting the regenerative medicine sector. It is a device for the preparation of platelet-rich plasma for non-transfusion use (PRP CPunT). Above



it was possible to complete the vertical production cycle of a part with an output rate of approximately 25 million pieces per year.

In addition to the return on investment, did this move lead to further advantages?

Yes, because it raised the quality level of the process, and therefore of the produced parts. Today, this machine is dedicated almost exclusively to the production of gaskets. But in addition, we can use it to carry out tests prior to the development of new projects, as well as for the production of pre-series.

Are negotiations underway that might be concluded soon?

We are working on projects relating to micro valves and components for inhalers, and in particular, on an order from an orthopedic company. The product in question is a structhat, we are developing a project on behalf of a manufacturer of small surgical devices, based on our design and patent. It is about tacks for non-absorbable sutures – clips and suture anchors that currently are produced using titanium. Lastly, we are in the final development stages regarding complex devices equipped with sensors for the measurement of physiological parameters of various internal organs.

Will micro molding be one of the jewels in your crown?

Without question. Its implementation makes our production technologically state-of-the-art – compared to our competitors who don't have it. Moreover, and from our clients' point of view, the benefits are notable, because the now much better price for these parts is closely connected to the special features of this technique.

Does its introduction mean organizational and operational strategies have to be revised?

Eltek's operating strategy has always involved creating a complete product pipeline. In this case, and to meet future needs, we have set up clean rooms and assembly lines in our facilities in Casale Monferrato and Hone. In addition – thanks to the growing importance of Metallux SA (a Swiss company in the Eltek Group), a part of the Swiss production will move to Italy. This is a rare fact in the history of Italian manufacturing, and it enables us to fully integrate the application of microelectronics and micro molding technology. >>

Teflon seals for micro injection molding. – A closer look at the assembly procedure.

The molds are made by the Eltek in-house Engineering Department.

The MicroPower 15 press from WITT-MANN BATTEN-FELD at Eltek's production facility in Casale Monferrato.


Picture left: Eight-cavity mold for producing gaskets. Picture right: A closer look at the WITTMANN BATTENFELD MicroPower 15 injection molding machine. micro molding system from WITTMANN **BATTENFELD** is specifically designed to meet the needs of the medical and electronic sectors, but also all other markets oriented to part miniaturization. Exclusively in an all-electric version, the machines are available with clamping forces between 5 and 15 tons, with - and without rotary table. In particular, the models of the last generation include a two-phase injection unit with plasticization screws and injection pistons injecting volumes of 0.05 to 4 cm³. This obtains a thermally homogenous melt mass and guarantees highly stable, high-quality production with short

For the medical sector, electronics, and beyond

The MicroPower

The *MicroPower* is not simply an injection molding machine, but a system: it is, in fact, an

cycle times.



independent cell, complete with dryer, specific temperature controller and integrated robot. It can be combined with clean room modules, quality control units, and packaging systems.

Eltek makes use of the MicroPower

A teflon-based fluorite gasket mounted in a thermal actuator for household appliances is the precursor to Eltek's production of micro components for the medical industry. This part seals the technical item that it is mounted on, incurring pressures of about 1,000 bar.

Until 2013, the company purchased the part from a supplier which delivered it undivided in bars of extruded plastic. In 2014, however, production passed to an electric *MicroPower* 15 press supplied by WITTMANN BATTEN-FELD.

The switch from one processing technique to another – which has also led to a significant increase in product performance – has resulted in numerous advantages for Eltek. Total control of the part's production process in which the gasket is inserted has increased the company's know-how, and the switch from buying the micro component to making it in-house has optimized the cost/benefit ratio.

"The idea of internally producing this type of part is not new. In fact, it dates approximately to a decade ago, but it was abandoned for a variety of reasons, primarily the lack of a polymer with suitable characteristics. The grades of teflon available at that time were not compatible with traditional molding and, what is more, such a small gasket could not be made using this technique without coming up against the thermal degradation of the polymer, wasting raw material and incurring wear on the cylinder, mold and piston," Business & Development Unit Manager Fabio Nebbia explains. "The evolution of materials has allowed us to overcome this problem. We identified the right polymer - a teflon-based fluorite - from a set of three possible alternatives. The next step was to find an injection machine that could calibrate the precise quantity of material needed on the piston. Following tests conducted on the pilot mold, we choose the MicroPower. The requirements were met, in particular with regards to the resistance of the material and to the interchangeable pistons that are important when changing molds."

Eltek repeated the final mold tests that were conducted in Austria by WITTMANN BATTENFELD. After having concluded these tests, an automatic production line was set up, producing the parts. •

Stefano Troilo

is a photographer and external consultant of the Italian PLASTIX magazine to which he also contributes. - The conversation with the Eltek representatives took place (and the article was written) in 2014.

WITTMANN BATTENFELD USA President David Preusse honored with award

On May 6th, 2016, David Preusse, President of WITTMANN BATTENFELD Inc., the US subsidiary of the WITTMANN Group, was honored with the Francis Academy of Distinguished Engineers Award from his alma mater, the University of Massachusetts Lowell.

The award recognizes graduates ↓ of the Francis College of Engineering at the University of Massachusetts Lowell who have achieved a distinguished record of leadership in their chosen profession or life's work, whether in the academic, corporate, entrepreneurial, nonprofit, government or military sector; and performed outstanding service to the college, university or profession. It is expected that the awardee is a person of such integrity, stature, demonstrated ability and renown, that the faculty, staff, students and alumni of the Francis College of Engineering will take pride in, and be inspired by, his or her recognition.

David Preusse received a Bachelor's degree in Mechanical Engineering from the University of Massachusetts Lowell in 1985, and subsequently earned his MBA from Pepperdine University.

He has been with WITTMANN BATTENFELD for 20 years and has served as President since 2002. David reconnected with UMass Lowell, and was asked to join the UMass Lowell College of Engineering Industrial Advisory Board.

Commitment for the UMass Lowell

"I'm very honored and humbled to be receiving this award amongst such recipients", said Preusse. "The University of Massachusetts Lowell has developed so many excellent engineers who have contributed significantly to many industries and specifically to our plastics industry."

"I am proud to share that the College recently inducted David Preusse, Mechanical Engineering Class of 1985 and President of WITTMANN BATTENFELD Inc., into the Francis



Academy of Distinguished Engineers", said Joseph Hartman, Ph.D., P.E. Dean of the College of Engineering. "Dave has become an incredibly engaged alumnus and partner. His energy and passion for student success at his alma mater are evident in every conversation we have. Dave serves on the College's Industrial Advisory Board, and continues to work with our team to build a strong relationship between the University and WITTMANN BATTENFELD. Dave's resolve to hire our students and put cutting edge technology in their hands provides a wealth of opportunities to the next generation of engineers. Dave's energy is infectious – we are lucky to have his support, and grateful for his commitment to UMass Lowell. Congratulations!"

The Plastics Engineering Department at the University of Massachusetts Lowell is one of the premier career training programs for the plastics industry in the United States. • David Preusse, President of WITT-MANN BATTEN-FELD Inc. in Torrington, CT, USA.

WITTMANN KUNSTSTOFFGERÄTE GMBH Lichtblaustrasse 10 1220 Vienna, AUSTRIA tel.: +43 1 250 39-0 fax: +43 1 259 71-70 info.at@wittmann-group.com www.wittmann-group.com



WITTMANN BATTENFELD INC. 1 Technology Park Drive CT 06790, US Torrington, CT 06790, USA tel.: +1 860 496 9603 fax: +1 860 482 2069 info.us@wittmann-group.com www.wittmann-group.com

WITTMANN ROBOT *(KUNSHAN) CO. LTD.* No. 1 Wittmann Rd. DianShanHu Town Kunshan City, Jiangsu Province 215245 CHINA tel.: +86 512 5748 3388 fax: +86 512 5749 3199 info@wittmann-group.cn www.wittmann-group.com

WITTMANN BATTENFELD GMBH Wiener Neustädter Strasse 81 2542 Kottingbrunn, AUSTRIA tel.: +43 2252 404-0 fax: +43 2252 404-1062 info@wittmann-group.com www.wittmann-group.com

Willmann Bottenfeld

BP00000034 - 1604